

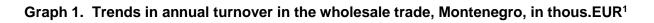
MONTENEGRO STATISTICAL OFFICE **R E L E A S E** No. 106/2 Podgorica, 5 October 2020

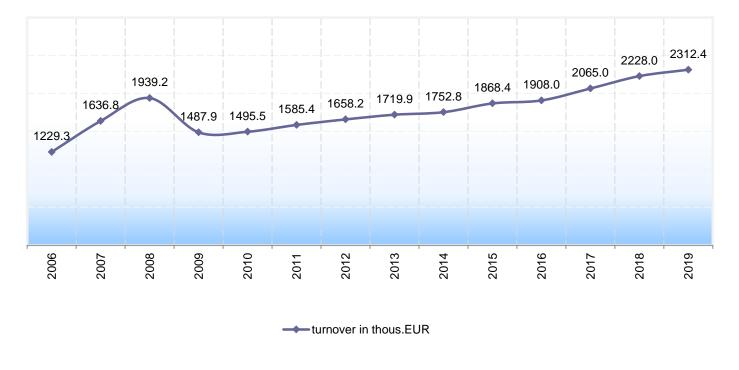
When using these data please indicate the

## Turnover in wholesale trade

2019

Turnover in the wholesale trade in Montenegro in 2019 was 2 312 mill EUR, which represents an increase of 3.8% compared to 2018. The largest share in total turnover trade have the groups in the field of nutrition which make 29.4% of total turnover in the wholesale trade.





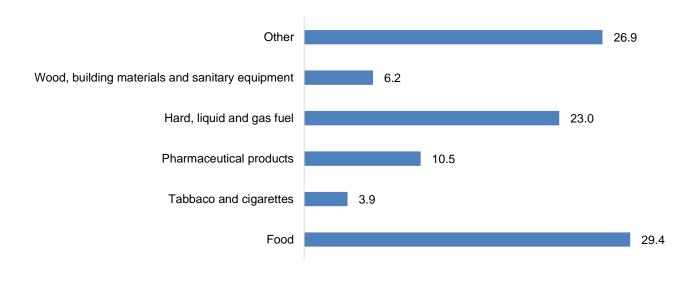
<sup>&</sup>lt;sup>1</sup> More detailed data on turnover indices of wholesale trade are available at the following link: <u>Data</u>

TYPE OF COMMODITY IN THE WHOLESALE TRADE	2018	2019
Total	107.9	103.8
Agricultural raw materials and live animals (seed, feed, flowers, raw leather, etc.)	109.6	122.6
Meat, fish and manufactured products, oils and fats	103.6	107.3
Milk, milk products and eggs	106.7	111.6
Fruits and vegetables	104.0	111.3
Sugar, chocolate, sweets	102.5	115.6
Coffee, tea, cocoa and spices	102.4	103.8
Non – alcoholic and alcoholic drinks	104.3	101.9
Other food products	103.5	100.9
Tobacco and cigarettes	98.5	116.9
Textile and clothing	105.9	102.8
Footwear and leather products	100.6	100.5
Furniture carpets and floor coverings	109.5	107.8
Electric devices for household	102.1	99.8
Porcelain and glass	100.8	103.2
Varnishes and paints	103.0	101.4
Perfumes, and cosmetic products	104.1	101.2
Pharmaceutical products	109.1	109.1
Paper products (books, newspapers, etc.)	109.9	107.6
Photographic and optical items, bicycles, musical instruments watches, toys, umbrellas, wood objects and others	143.0	106.9
Hard, liquid and gas fuels	118.6	101.9
Metal products and ores	104.1	101.2
Wood, building material	105.1	101.2
Mineral goods, pipelines	103.7	104.6
Chemical products (in industry and agriculture)	110.2	104.8
Scrap and waste	106.9	106.9
Machines, equipment and tools (tools, agricultural, office, construction, textile, other classical and computerized, personal computers and equipment, etc.)	108.5	101.3
Other	100.4	69.2

## Table 2. The participation rates of commodity groups in total wholesale

TYPE OF COMMODITY IN THE WHOLESALE TRADE	2018	2019
Total	100.0	100.0
Agricultural raw materials and live animals (seed, feed, flowers, raw leather, etc.)	1.0	1.2
Meat, fish and manufactured products, oils and fats	5.4	5.6
Milk, milk products and eggs	2.3	2.5
Fruits and vegetables	2.5	2.7
Sugar, chocolate, sweets	3.1	3.4
Coffee, tea, cocoa and spices	1.6	1.6
Non – alcoholic and alcoholic drinks	8.8	8.6
Other food products	5.1	4.9
Tobacco and cigarettes	3.4	3.9
Textile and clothing	2.8	2.8
Footwear and leather products	0.5	0.5
Furniture carpets and floor coverings	4.0	4.2
Electric devices for household	1.9	1.8
Porcelain and glass	0.6	0.6
Varnishes and paints	1.6	1.6
Perfumes, and cosmetic products	4.2	4.0
Pharmaceutical products	10.0	10.5
Paper products (books, newspapers, etc.)	0.7	0.7
Photographic and optical items, bicycles, musical instruments watches, toys, umbrellas, wood objects and others	0.3	0.3
Hard, liquid and gas fuels	23.4	23.0
Metal products and ores	1.6	1.6
Wood, building material	6.4	6.2
Mineral goods, pipelines	1.7	1.7
Chemical products (in industry and agriculture)	0.6	0.6
Scrap and waste	0.1	0.1
Machines, equipment and tools (tools, agricultural, office, construction, textile, other classical and computerized, personal computers and equipment, etc.)	3.5	3.4
Other	2.9	1.9

## Graph 2. The structure of individual commodity groups in total annual turnover of wholesale, in %



## **METHODOLOGICAL NOTES**

Wholesale statistics covers and presents turnover of enterprises with the wholesale as their main activity.

The survey is conducted on the basis of a sample and includes companies that are registered in Area 46 according to the Classification of Activities (NACE Rev2). Sample covers all large and medium-sized enterprises, while small enterprises are set by using the random sample method.

The turnover in the wholesale trade is a value of goods delivered by companies/organizations engaged in the turnover: wholesale trade companies, other companies for further manufacturing, and large customers for their own consumption (health and social care organizations, education, defence, etc.).

Data are published according Statistical Release Calendar.

According to the Revision policy of the Statistical Office, the final data shall be published with the date defined by the Statistical Release Calendar

Published by the Statistical Office of Montenegro (MONSTAT) 81000 Podgorica. IV Proleterske 2. Phone: (+382) 20 230-811. Fax: (+382) 20 230-814

The release prepared by:

Milena JOLIC

contact@monstat.org