

IV Proleterske no. 2, 81000 Podgorica

+382 20 230 811 (fax) +382 20 230 814

contact@monstat.org mediji@monstat.org

www.monstat.org

B

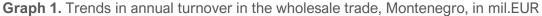
RELEASE 82-2/2022

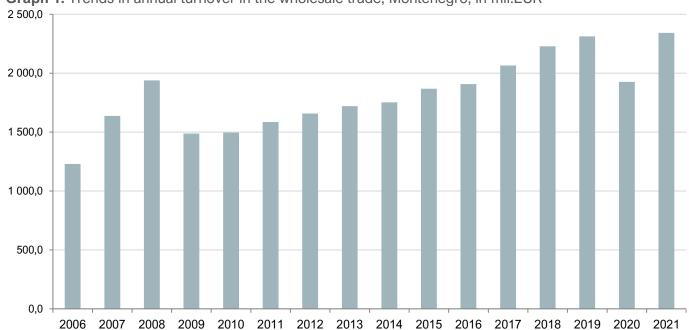
Release date: 4.10.2022

Turnover in wholesale trade

2021

Turnover in the wholesale trade in Montenegro in 2021 was 2 342 mill EUR, which represents an increase of 21.5% compared to 2020. The largest share in total turnover trade have the groups in the field of nutrition which makes 27.4% of total turnover in the wholesale trade.





■ turnover in thous. EUR

Annual turnover - annual turnover in the wholesale trade in mil.EUR

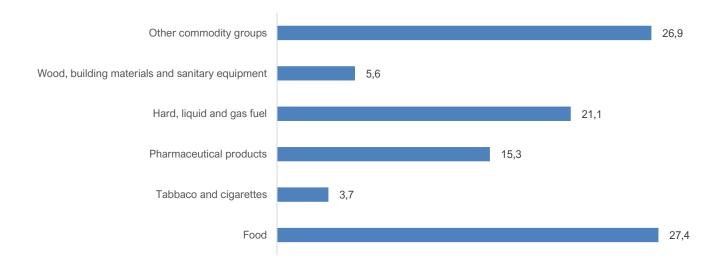
Table 1. Annual indices in the wholesale trade by type of commodity

TYPE OF COMMODITY IN THE WHOLESALE TRADE	<u>2020</u> 2019	<u>2021</u> 2020
Total	83.3	121.5
Agricultural raw materials and live animals (seed, feed, flowers, raw leather, etc.)	103.7	115.5
Meat, fish and manufactured products, oils and fats	81.5	123.3
Milk, milk products and eggs	77.5	124.7
Fruits and vegetables	72.3	133.9
Sugar, chocolate, sweets	87.5	125.9
Coffee, tea, cocoa and spices	66.8	115.9
Non – alcoholic and alcoholic drinks	69.2	138.0
Other food products	76.5	101.4
Tobacco and cigarettes	81.0	120.9
Textile and clothing	85.6	122.8
Footwear and leather products	82.9	124.7
Furniture carpets and floor coverings	88.6	109.3
Electric devices for household	94.3	109.9
Porcelain and glass	97.2	120.1
Varnishes and paints	89.3	108.0
Perfumes, and cosmetic products	98.6	124.3
Pharmaceutical products	113.8	129.1
Paper products (books, newspapers, etc.)	84.5	104.1
Photographic and optical items, bicycles, musical instruments watches, toys, umbrellas, wood objects and others	67.4	120.1
Hard, liquid and gas fuels	70.3	132.5
Metal products and ores	76.8	99.8
Wood, building material	90.2	101.5
Mineral goods, pipelines	81.5	103.3
Chemical products (in industry and agriculture)	68.5	95.2
Scrap and waste	89.0	141.9
Machines, equipment and tools (tools, agricultural, office, construction, textile, other classical and computerized, personal computers and equipment, etc.)	103.6	108.2
Other	68.8	102.1

Table 2. The participation rates of commodity groups in total wholesale

TYPE OF COMMODITY IN THE WHOLESALE TRADE	2020	2021
Total	100.0	100.0
Agricultural raw materials and live animals (seed, feed, flowers, raw leather, etc.)	1.5	1.4
Meat, fish and manufactured products, oils and fats	5.5	5.6
Milk, milk products and eggs	2.3	2.4
Fruits and vegetables	2.4	2.6
Sugar, chocolate, sweets	3.6	3.7
Coffee, tea, cocoa and spices	1.3	1.2
Non – alcoholic and alcoholic drinks	7.2	8.1
Other food products	4.5	3.8
Tobacco and cigarettes	3.8	3.7
Textile and clothing	2.9	2.9
Footwear and leather products	0.5	0.5
Furniture carpets and floor coverings	4.4	4.0
Electric devices for household	2.1	1.9
Porcelain and glass	0.7	0.7
Varnishes and paints	1.7	1.5
Perfumes, and cosmetic products	4.8	4.9
Pharmaceutical products	14.4	15.3
Paper products (books, newspapers, etc.)	0.8	0.6
Photographic and optical items, bicycles, musical instruments watches, toys, umbrellas, wood objects and others	0.2	0.2
Hard, liquid and gas fuels	19.4	21.1
Metal products and ores	1.4	1.2
Wood, building material	6.7	5.6
Mineral goods, pipelines	1.7	1.4
Chemical products (in industry and agriculture)	0.5	0.4
Scrap and waste	0.1	0.1
Machines, equipment and tools (tools, agricultural, office, construction, textile, other classical and computerized, personal computers and equipment, etc.)	4.3	3.8
Other	1.6	1.3

Graph 1. The structure of individual commodity groups in total annual turnover of wholesale, in %



METHODOLOGICAL NOTES

Wholesale statistics covers and presents turnover of enterprises with the wholesale as their main activity.

The survey is conducted on the basis of a sample and includes companies that are registered in Area 46 according to the Classification of Activities (NACE Rev2). Sample covers all large and medium-sized enterprises, while small enterprises are set by using the random sample method.

The turnover in the wholesale trade is a value of goods delivered by companies/organizations engaged in the turnover: wholesale trade companies, other companies for further manufacturing, and large customers for their own consumption (health and social care organizations, education, defence, etc.).

The data are published in line with the <u>Statistical</u> Release Calendar.

According to the Revision Policy of the Statistical Office, the final data shall be published with the date defined by the Statistical Release Calendar.

When using the data, state:

"Data source: Statistical Office - MONSTAT"

More data, as well as detailed methodological notes can be found in the section: <u>Turnover in wholesale</u> trade

Prepared by: Milena JOLIC, Jelena PRELEVIC Department: Short-term Indicators Department

contact@monstat.org